SCHAEFFLER

We pioneer motion

Schaeffler OPTIME Condition Monitoring What is OPTIME Condition Monitoring and how does it work?

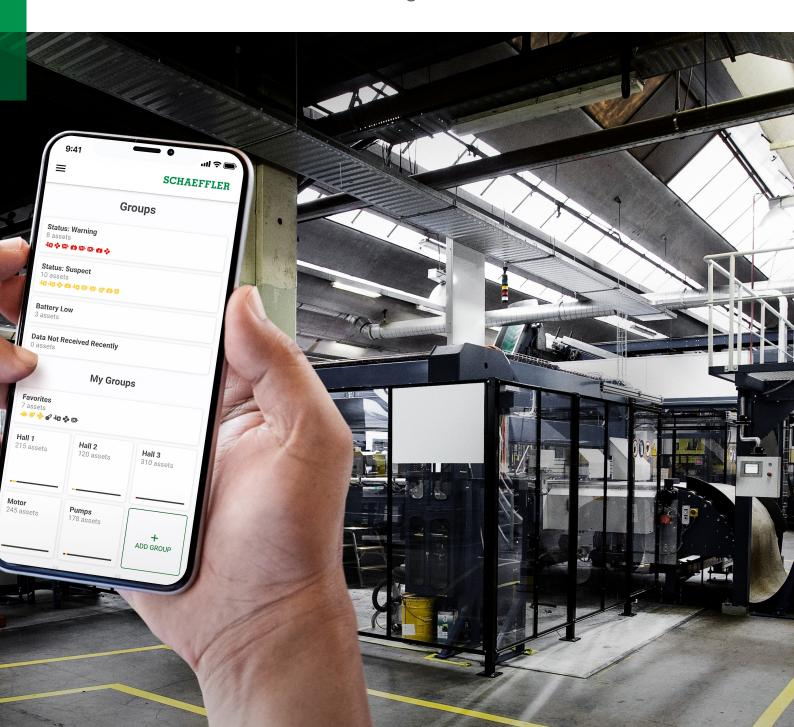


Table of contents

OPTIME Condition Monitoring (CM)

What is OPTIME CM?	03	Optional Services
Solution components	04	Applications
Digital Service	05	Product Specifications
Mobile application	06	OPTIME Ecosystem and
Web-based dashboard	08	Schaeffler Lifetime Solutions

Success all along the line ...

Red Dot Design Award 2021

With its innovative condition monitoring solution OPTIME, Schaeffler joins the list of winners of the "Red Dot Award", which include well-known companies. The jury awarded OPTIME CM in the categories "Smart Product" and "Industrial Equipment", thus confirming the product design, the functional composition and the innovative power of the digital service solution.

Industry 4.0 Innovation Award 2020

The perfect implementation of Schaeffler's innovative condition monitoring solution OPTIME was confirmed with the "Industry 4.0 Innovation Award".

The award was presented for the fifth time by VDE-Verlag in cooperation with the German Electrical and Electronic Manufacturers' Association (ZVEI) and the Standardization Council Industry 4.0. Standardization Council Industrie 4.0.

Customer satisfaction - success stories



$\label{lem:clock} \textbf{Reliable monitoring around the clock}$

Schaeffler OPTIME CM prevented unplanned downtimes in supply systems at a German plant. This saved costs in a five-digit range.



Success Story



Saving costs with OPTIME CM

In a Romanian factory, the customer saves 49,152 euros with a motor monitoring system in milling machines; in Slovakia, 18,161 euros are saved with a pump monitoring system.



Success Story



Immediately after installation, OPTIME CM automatically detects failures and sends an alarm message. In various customer applications, we show you directly from practice how OPTIME CM finds defects.



This is a good thing.

Success Story

09

10

12

14

Customer quotes

With OPTIME CM our maintenance staff has the transparency over the condition of most of our machines without the need to watch them closely all the time.

Tony Virtanen Maintenance Engineer, Finnsementti Oy Good price, top performance.

The system is also suitable for operation in hard to reach places to carry out measurements. It is also suitable for hot and cramped places. I like it.

Juha Knihtilä Reliability Engineer im Werk Sunila Since introducing OPTIME CM, we have had no unplanned downtime in the supply plant.

Detlev Jacobi Maintenance Manager, Schaeffler Schweinfurt

Schaeffler OPTIME Condition Monitoring (CM)

Seamless Monitoring at lowest Cost

What is Schaeffler OPTIME CM?
In the OPTIME Ecosystem, which combines intelligent condition monitoring and lubrication,
Schaeffler OPTIME CM is an easily scalable condition monitoring solution. It has been developed for various purposes in industry and is recommended for a range of rotating machines with a speed of 120 rpm*-5000 rpm.

During the development of the system, special attention was paid to the very simple commissioning, problem-free expansion and versatile use of the solution. The effort for the user was kept as low as possible for each individual process step.

These features make Schaeffler OPTIME CM particularly suitable for condition-based-monitoring of a large number of machines also for hazardous areas.



Schaeffler OPTIME CM wins the Red Dot Award 2021 in two categories

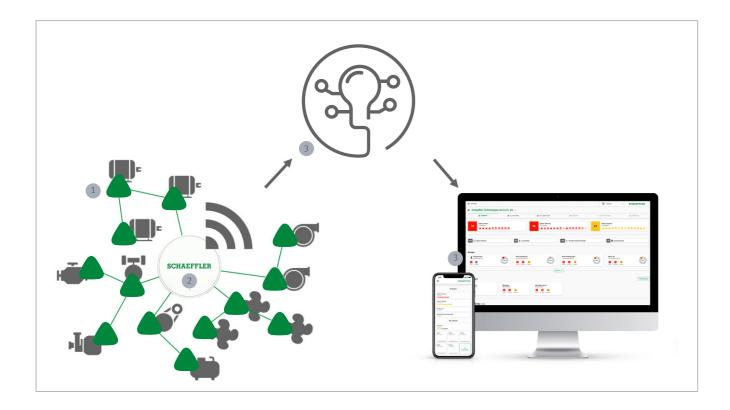
Benefits of Schaeffler OPTIME CM

- Cost-efficient monitoring
- Monitoring hundreds of rotating machines for just a few cents per day up to 50 percent cheape than manual monitoring with handheld measurement devices
- Solutions available for the hazardous areas
- Quick to install
- Installing the sensors and setting up the app takes just a few minutes no previous knowledge is necessary
- Use expert knowledg
- Digital Service provides professional diagnoses based on expert algorithms and machine learning available 24/7 via app so you always make the right decision
- For beginners and advanced users
- Easy handling, offers decisive information and extensive extensions suitable for different users and needs

^{*} application-specific

Schaeffler OPTIME Ecosystem

Solution Components



1. Sensors

The battery-operated sensors can be mounted quickly and easily on the machines and record vibration and temperature data of the monitored unit. The wireless mesh network enables automatic data exchange between all connected units.

2. Gateway


The gateway receives the data sent by the sensors and transmits it to the cloud. One gateway can cover 50 sensors.

3. Digital Service

In the cloud, continuous, automatic analyses are carried out and early warnings are sent out in case of beginning and imminent failures.

The results are based on algorithms derived from Schaeffler's rolling bearing knowledge and condition monitoring expertise as well as machine learning.

All results are available in an easy-to-use smartphone app and a web-based dash-board. The functions are tailored to the needs of the users and their individual work processes.



Activate and integrate the sensor using the Schaeffler OPTIME App.

Schaeffler OPTIME Ecosystem

Digital Service

OPTIME Digital Service is a cloud-based solution and can be used via mobile App and web applications for desktop browsers, e.g. in control rooms or at the workplace. OPTIME Digital Service, is made available to the customer after subscription to the service by creating a dedicated customer area within the Schaeffler Cloud. The OPTIME installation is managed via the mobile application or the OPTIME Dashboard. OPTIME Digital Service includes mandatory and optional service components.

Description – Necessary technical Services

Digital Service Tenant

- Provision and access to your own customer area in the Schaeffler Cloud
- User access and management
- Commissioning and activation of sensors and gateways via the mobile App
- Hardware allocation, including the creation of plants and machines, and corresponding groups
- Access to mobile and web applications for desktop browsers
- Note: Schaeffler requires the name and an e-mail address of at least one key user of the customer so that the tenant can be created.
- The tenant will be set up after the customer has placed the order and will be invoiced at the beginning of the following month.
- The customer will be informed by e-mail that the tenant has been set up.
- Any agreed minimum contract period starts from the first month of the first invoicing.

Digital Service Analytics

- Vibration-based automated condition assessment of monitored machines, using algorithm-based automated diagnostics
- Display of alarms and failure causes
- Fees are only charged for active sensors. A sensor is active as soon as the Schaeffler Cloud receives measurement data from the sensor.
- In the event that Schaeffler has delivered a gateway including a SIM card, the cost of data transfer is included in the monthly fees.*
- Note: Schaeffler requires at least the machine type of the monitored machine for automatic analysis and alerting. Other optional metadata for better results are criticality, ISO class of the machine and more.

Digital Lubrication Management

- Display of status information of OPTIME Smart Lubricator devices (e.g. fill level, battery status or ambient temperature)
- Generation and display of alarms (critical lubricant level, temperature limits exceeded, back pressure too high)
- Identification of the causes of malfunctions
- Support in the selection of lubricant and relubrication parameters
- Remote modification of lubrication settings
- Fees are only charged for active devices. A device is active as soon as the Schaeffler OPTIME Cloud receives data from the device.
- In the event that Schaeffler has delivered a gateway including a SIM card, the cost of data transfer is included in the monthly fees.*

Description Optional Services

Digital Service REST API usage

 Access to REST API to retrieve data from the Schaeffler cloud into the customer system (see page 9)

OPTIME ExpertViewer

 Advanced vibration analysis tool for experts from experts (see page 9)

For information on the prices of the respective components, please contact your Schaeffler sales representative.

*Due to telecommunications law, Schaeffler can only provide the OPTIME solution with SIM cards if the customer uses the solution in his own company. Service partners must therefore purchase SIM cards themselves.

 $_{4}$

Schaeffler OPTIME Ecosystem

Mobile Application

The OPTIME app can be downloaded from the Apple App Store and Google Play. The app shows the real machine status according to criticality, thus allowing optimal planning of maintenance activities. You can organize your machine park individually and easily with the help of the group, machine and sensor management.





Schaeffler OPTIME

Group management

Alarm-based groups are preset in the group management initial screen:

- Alarm status
- Severe: Machine shows advanced damage. These machines should be inspected and repaired if necessary.
- Warning: Inspect machine and schedule repair work for the next regular maintenance interval.
- Suspect: Observe; no immediate action required.
- Battery status: Sensors with low battery.
- Reception status: Sensors which are offline and have not transmitted any data in the last 24 hours.

My groups

Below the alarm-based groups are the user-defined groups that can be created individually.

Examples

- Local conditions (location, buildings)
- Structures relevant to production (segments, product lines, production units)
- Machine types (motors, fans, pumps)

Group management

Schaeffler OPTIME Ecosystem

Mobile Application

Group views
Within a group all
assigned machines can
be found. There is the list
view and the tile view.

Machine management

If you select a machine
within the group, you can
access the machine
management. The machine
management shows a
machine and related
information such as the



Sensor management
The selection of a sensor
leads to the sensor
management. The sensor
management shows active
alarm notifications, KPIs
and raw data related to
the sensor.

status, active alarm notifi-

connected to the machine.

cations and the sensors





- Tracking the machine statu
- Acknowledge alarm notifications
- Edit machine
- View and add notes to machine log
- Navigation to the subordinate sensors

Tile view

• Add a new senso



Sensor management

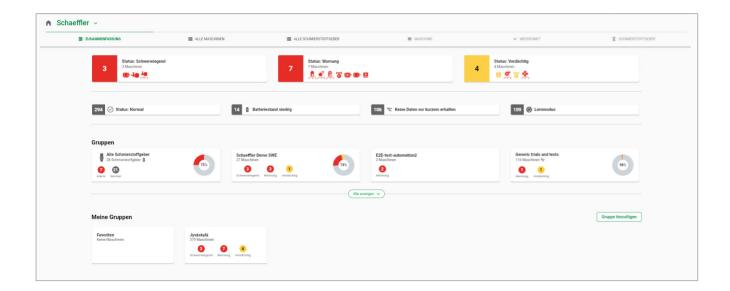
Functions

- Acknowledge alarm notifications
- View KPI
- View raw data
- Edit sensor
- Request new KPIs and raw data
- View and add notes to machine log

7

Schaeffler OPTIME Ecosystem

Web-based Dashboard



The OPTIME dashboard is the central user interface for use in control rooms where KPIs and alarm notifications for plant condition monitoring can be controlled.

Functions

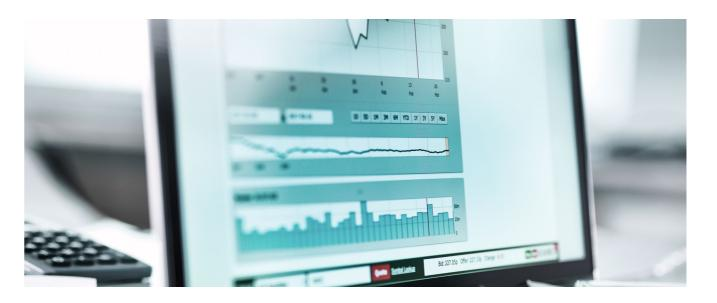
- Track machine status
- Active monitoring of machines and their KPIs
- Display of alarm notifications based on learned KPI limits as an indication of possible machine defects
- Confirmation of alarm notifications
- Display and generation of log entries for machines
- Display of KPI data and raw sensor data

Functions exclusively for administrators

- User administration
- Add, edit and delete users and profiles
- Send notifications to users
- Management of the installations
- Add, move and delete gateways and sensors

Schaeffler OPTIME Ecosystem

Optional Services



Digital Service REST API

Thanks to this service, OPTIME data can be accessed via a software interface. You have access to the following data:

- per sensor: raw vibration and raw KPI values
- per machine: CM State, open alarms, history of alarms

Notes: Data access rates are limited by the API proxy. The rate limits ensure that the OPTIME system is protected against misuse via the API, whether intentional or accidental.

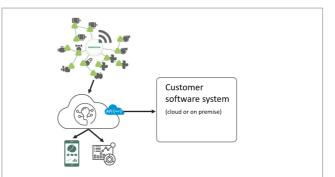
Schaeffler requires at least one lead developer from the customer as a contact person who is granted access to the Schaeffler API Developer Portal. The lead developer will be provided with access and introduction information.

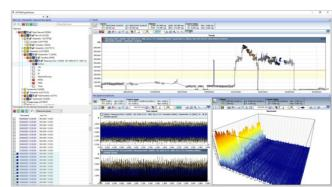
Monthly fees are charged for this service. The access to the service is granted via the Schaeffler Developer Portal to ensure state of the art security and system protection.

OPTIME ExpertViewer

The OPTIME ExpertViewer digital service offers a comprehensive collection of analysis tools for manual in-depth and root cause analysis of vibration data. The service is compatible with OPTIME and "OPTIMEready" data (Schaeffler SmartCheck and Schaeffler ProLink). ExpertViewer is optimized for the responsive analysis of large amounts of vibration data. It is also easy to use. Users log in with the OPTIME user data. Good to know: the number of users on the customer side for the digital service Expert-Viewer is not limited.

Monthly fees are charged for this service. OPTIME ExpertViewer is provided as a download and requires an active Digital Service Tenant.





Schematic representation of how REST API works.

Insights in the ExpertViewer

Schaeffler OPTIME CM

Applications

The OPTIME solution allows you to adapt to the machine's operating cycle by using different modes (standard, dynamic, high dynamic). See also the following page.

With OPTIME 3 sensors, machine speeds from 120 rpm* to 3000 rpm, with OPTIME 5 sensors, up to 5000 rpm are recommended; the sensor variant OPTIME 5 Ex allows to extend this use case to machines in hazardous areas. When selecting the suitable combination of machine and sensor, some factors must be considered, see table.

Typical combinations of machines and sensors

Application	Characteristic	Sensor		Mounting location
Electric motor	<0,5 m	OPTIME 3	1	 Bearing position on the drive side of the motor Central on the engine In the middle at the foot of the motor
Electric motor	> 0,5 m	OPTIME 3	2	 Drive side and non-drive side of the motor Foot from drive side and non-drive side of the motor
Fan	overhang	OPTIME 3	1	Plummer block housing
Fan	between the bearing	OPTIME 3	2	Plummer block housing
Fan	directly coupled	OPTIME 3	1	Drive side of the motor
Compressor	_	OPTIME 5	2	Bearing location
Pillow block	_	OPTIME 3	1	Bearing location
Pump	-	OPTIME 5	2	Bearing location
Gear motor	<0,5 m	OPTIME 5	1	Bearing location
Gear motor	>0,5 m	OPTIME 3	1	• Motor
Gear motor	>0,5 m	OPTIME 5	1	• Gearbox
Extruder	_	OPTIME 3	2	Bearing location
Calander	-	OPTIME 3	2	Bearing location
Belt drive	_	OPTIME 3	2	Bearing location
Saw	_	OPTIME 5	1	Bearing position of the saw blade
Shaft	_	OPTIME 3	1	Bearing housing
Gearbox	_	OPTIME 5	2	Input and output

^{*} application-specific

10

Schaeffler OPTIME CM

Adaptive modes

To guarantee reliable machine monitoring for all types of machines, OPTIME CM can be set in different modes. In the Dynamic mode (DM) OPTIME sensor will then learn to identify when the machine is running, and take measurements only in that state. There are two modes available, one further is currently in planning.

Standard mode (STM)

Sensors measure at fixed time intervals.

For machines which run continuously for a minimum of 4 hours.



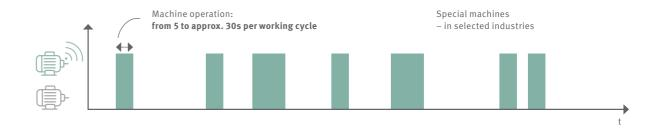
Dynamic mode (DM)

Dynamic measurements for machines which are only occasionally operated but run for more than 30 seconds at a time.



High Dynamic mode (HDM)

Dynamic measurements for machines that are only occasionally operated and are active from 5s to approx. 30s at a time.



11

Schaeffler OPTIME CM

Product Specification

OPTIME CM sensors	OPTIME-3	OPTIME-5 Ex	
Vibration bandwidth	2 Hz – 3 kHz	2 Hz – 5 kHz	
Amplitude range	±2/±4/±8/±16 g	±2/±4/±8/±16 g	
Temperature trend measurement	-40°C to +85°C	-40°C to +85°C	
Calculated KPIs	${ m RMS_{Low,}}$ Kurtosis $_{ m Low,}$ ISO $_{ m VELOCITY,}$ RMS $_{ m High,}$ Kurtosis $_{ m High,}$ DeMod, Temperature	RMS _{Low,} Kurtosis _{Low,} ISO _{VELOCITY,} RMS _{High,} Kurtosis _{High,} DeMod, Temperature	
Measurement cycle	KPIs: 6x per day Time waveform: every 24 h	KPIs: 6x per day Time waveform: every 24 h	
Typical target applications	Motors, generators, fans, pillow block bearings, up to 3.000 rpm	Pumps, geared motors and small gearboxes, compressors, HVACs etc., up to 5.000 rpm	
Sensor commissioning	NFC (Near Field Communication)	NFC (Near Field Communication)	
Communication	Wirepas Mesh (2.4GHz ISM Band)	Wirepas Mesh (2.4GHz ISM Band)	
Sensor transmission range (line of sight)	up to 100 m	up to 100 m	
Power supply	Non-replaceable Li-SOCl ₂ battery	Non-replaceable Li-SOCl ₂ battery	
Typical battery life	up to 5 years (depending on configuration)	up to 5 years (depending on configuration)	
Operating temperature range	-40° to +85°C	-40° to +85°C	
Recommended storage temperature (for optimum battery life)	0° to 30°C	0° to 30°C	
Ingress protection	IP 69K	IP 69K	
Materials	Mounting base: steel AISI 316, housing: Polycarbonate	Mounting base: steel AISI 316, housing: Polycarbonate	
Mounting	Single Bolt Mounting (M6) (Adapters available)	Single Bolt Mounting (M6) (Adapters available)	
Dimensions	Please see drawings		
Certifications	CE, ANATEL, ANRT, COC, CRC, FCC, IC, ICASA, IFETEL, IMDA, KC, MIC, MOC, NBTC, NCC, NTC, RCM, SDPPI, SIRIM, SRRC, SUBTEL, TDRA, UKCA, UL/cUL, WPC		
Hazardous areas (OPTIME 5 Ex only)		ATEX/IECEx Zone 1/21 CCC, CSA, ECAS Ex, INMETRO, KCs, MASC, PESO For details please see sensor markings.	

Schaeffler OPTIME CM

Product Specification

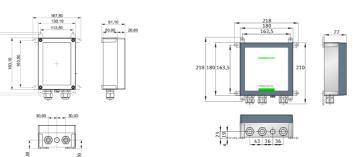
Gateway	OPTIME Gateway (Ex)	OPTIME Gateway 2 (Ex)
Sensor communication	Wirepas Mesh (2.4 GHz ISM Band), maximum number of sensors: 50	Wirepas Mesh (2.4 GHz ISM Band), maximum number of sensors: 50
Sensor communication Schaeffler IoT Hub	2G, LTE CAT M1 LTE-Stick: GSM, UMTS, LTE (default) Wi-Fi 2.4GHz, Ethernet RJ45	LTE, UMTS, GSM (integrated) Wi-Fi 2.4GHz, Ethernet RJ45
SIM card format	Micro-SIM (3FF) depending on LTE stick	Micro-SIM 3FF
Ingress protection	IP 66/67 (standard) IP 66, Nema 4X (Ex)	IP 66, Nema 4X (standard and Ex)
Protection class		
Operating temperature	-20°C bis 50°C (standard) -20°C bis 55°C (Ex)	-20°C bis 70°C (standard) -20°C bis 55°C (Ex)
Storage temperature	-40°C to 85°C Humidity 20 90 °C	-40°C to 85°C Humidity 20 90°C
Power supply	Voltage range 85-264VAC, 47-440Hz, Power consumption 30VA max.	Voltage range 100 240 VAC (±10 %), 50/60 Hz Alternative voltage range 12 VDC (±10%) Power consumption 20 VA
Certifications	CE (EU Directive 2014/53/EU), ANATEL, ANRT, COC, CRC, FCC, IC, ICASA, IFETEL, IMDA, KC, MIC, MOC, NBTC, NCC, NTC, RCM, SDPPI, SIRIM, SRRC, SUBTEL, TDRA, WPC	CE (EU Directive 2014/53/EU), FCC conform, further certifications will follow
Certifications(Ex)		ATEX/IECEx Zone 2/21 CCC, QPS, ECAS Ex, INMETRO, KCs, MASC, PESO Further details are available on the device label



Dimensions of all Condition Monitoring OPTIME sensors (3, 5, 5 Ex)



Dimensions of the OPTIME Gateway



Dimensions of the OPTIME Gateway 2

WW 1708 ea

Dimensions of the OPTIME Gateway Ex and OPTIME Gateway 2 Ex

EASY INEVERY WAY

Based on Schaeffler's long-standing expertise in the fields of bearing engineering, vibration analysis, and lubrication: the OPTIME Ecosystem enables a high level of "smartness" that makes eliminating downtime easy.



Easy to start

Plug and play functionality makes it easy to install, setup and integrate hundreds of machines in a very short time.



Easy to us

Intuitive mobile app with awardwinning interface makes it easy to use – whether you are a beginner or an experienced user.



Easy to scal

Ease-of-use and affordability makes it easy to scale up and expand the scope of what you need at any time — in just a few steps.



Easy to decide

Complete overview of all machines and lubrication points, easy-to-understand alarms and automated analytics make it easy to know what to do next.



Easy to profit

Immediate reduction in downtime results in a quick ROI. Cost-efficiency also makes comprehensive, largescale smart lubrication and condition monitoring affordable.

SCHAEFFLER LIFETIME SOLUTIONS


Keep your machines rolling

Schaeffler Lifetime Solutions is a full suite of industrial maintenance products, services and solutions for the entire machine lifetime. Designed with maintenance teams and plant managers in mind, the portfolio offers you everything you need to ensure that uninterrupted rhythm in your workshops and plants.

Regardless of whether you are working in food and beverage, pulp and paper, cement and mining – or any other industry. So that you can roll through the everyday knowing your machines are running smoothly.

Ready to roll?

www.schaeffler.de/en/lifetime-solutions



Schaeffler Technologies AG & Co. KG

Georg-Schäfer-Straße 30 97421 Schweinfurt Germany medias.schaeffler.de/en/monitor/optime-ecosystem lifetime.solutions@schaeffler.com Phone +49 2407 9149-66

All information has been carefully compiled and checked by us, but we cannot guarantee complete accuracy. We reserve the right to make corrections. Therefore, please always check whether more up-to-date or amended information is available. This publication supersedes all deviating information from older publications. Printing, including excerpts, is only permitted with our approval.

© Schaeffler Technologies AG & Co. KG
Issued: 30 September 2024, version 11
This publication or parts thereof may not be reproduced without our permission.